BEVERAGE-AIR

SCHOOL MILK COLD WALL COOLER

SM49HC Single Access Cooler Hydrocarbon Series



OPTIONS & ACCESSORIES

- Stainless steel interior on white models -02
- Corner bumpers
- · Cafeteria tray slide
- Graphics

Project:	AIA#
Item:	
Location:	SIS#
Approved:	

MODELS: SM49HC-S SM49HC-W

3 Year Parts/Labor Warranty Additional 4 Year Compressor Warranty

CABINET CONSTRUCTION

- SS units: Stainless steel exterior and interior
- White units: White coated steel exterior. Interior features a one-piece, stainless steel back, front, floor with galvanized side walls for maximum milk crate support
- Stainless steel lids, hinges doors and door latches
- Full electronic control
- · Heavy-duty epoxy coated steel wire floor racks standard
- Floor drain is centrally located for easy cleaning, connecting to drain hose with hose adapter
- Flexible compression door gaskets ensure tight seal
- Self-latching doors/lids with safety bumpers
- Exterior thermometer
- Cylinder lock
- 4" Heavy-duty plate casters (2 with locks)
- Maintains product temperature between 36° to 40°F
- Cold wall milk coolers are designed to hold product temperature during service. Product should be removed at the end of service and moved to long-term, refrigerated storage

REFRIGERATION SYSTEM

 Uses environmentally friendly, energy efficient R290 refrigerant, and meets all regulatory requirements for CARB, SNAP, DOE & more



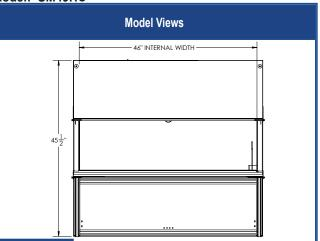


3779 Champion Blvd., Winston-Salem, NC 27105 1-888-845-9800 Fax: 1-336-245-6453 Beverage-Air.com Sales@bevair.com

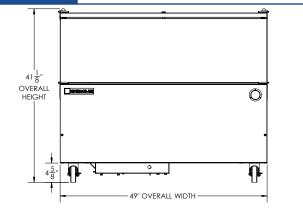


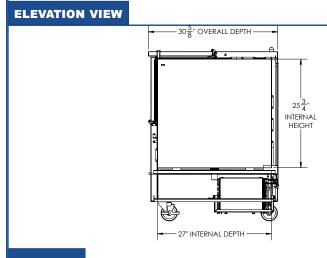
MODEL	SM49HC (white & stainless steel models)	
EXTERNAL DIMENSIONAL DATA		
Width Overall	49"	
Depth Overall	30 5⁄8"	
Height Overall with Casters	41 ½"	
Number of Lids/Doors	Single Access	
INTERNAL DIMENSIONAL DATA		
NET Capacity (cubic ft.)	20.32	
Internal Width Overall (in)	46"	
Internal Depth Overall (in)	27"	
Internal Height Usable (in)	25 ¾"	
CASE CAPACITY		
13" X 13" 11"	12	
19" X 13" 11"	8	
ELECTRICAL DATA		
Full Load Amperes	2.2	
REFRIGERATION DATA		
Horsepower	1/3	
Capacity (BTU/Hr)*	1367	
SHIPPING DATA		
Gross Weight - Crated	339 lbs	
Height - Crated	48"	
Width - Crated	33"	
Depth - Crated	52"	

School Milk Cooler Model: SM49HC



PLAN VIEW





SIDE VIEW

*ELECTRICAL CONNECTION



Ur 115/60/1 fac NEMA 5-15P lor

Units pre-wired at factory and include 8' long cord and plug set.



3779 Champion Blvd., Winston-Salem, NC 27105 1-888-845-9800 Fax: 1-336-245-6453 Beverage-Air.com Sales@bevair.com

an Ali Group Company

