

Model Numbers

IHR-2-12-XB	IHR-2-18-XB
IHR-4-24-XB	IHR-1HT-12-XB
IHR-1HT-18-XB	IHR-2HT-24-XB
IHR-G12-XB	IHR-G18-XB
IHR-G24-XB	IHR-GT12-XB
IHR-GT18-XB	IHR-GT24-XB



35,000 BTU/hr. (10 KW) anticlogging, removable burner.



Wavy grates raise pan creating more heat transfer than direct metal-to-metal contact.



Grates are flush mount to the front ledge for easy sliding across of the entire top surface.



across surface.



Griddle Tops have "U" shaped burners directly under plate.



IHR-4-24-XB shown with optional stainless steel backguard and shelf

ADD-A-UNITS - Both floor model (-XB) and modular/countertop (-M) styles are available.

- 12", 18" and 24" (305, 457, and 610 mm) wide models are available
- Common front landing ledges are available as an option with both styles to create a seamless line-up.
- Floor model has a an open cabinet base. Modular units are featured on separate specification sheet.

OPEN BURNER - Anti-clogging burner is 21% more efficient than other manufacturers' heavy duty burners.

- 35,000 BTU/hr. (10 KW) output with a 7,000 BTU/hr. low simmer feature.
- One-piece venturi base has no gaskets.
- Venturi slopes down to the burner creating more efficient heating.
- Cast-iron burners remove and separate for cleaning.
- All stainless steel pilot tubing and solid brass top burner valves for a long service life.

GRATES - Wavy grates create more heat transfer. Heat convects in waves for continual heat-to-pan contact.

- Grates measure 12" x 14" (305 x 356 mm) and 18" x 14" (457 x 356 mm) depending on model.
- Cast-iron design features flame shaping center tube for more efficient heat transfer.
- Anti-clogging shield designed into the grate protects the pilot from grease and debris.

HOT TOPS - Heavy duty, highly polished plates provide even heat across entire hot top surface.

- 12" (305 mm) unit has one 12" w x 28" d (305 x 711 mm) plate, 18" has one 18" w x 28" d (457 xx 711 mm) plate and 24" (610 mm) unit has two 12" w x 28" d (305 x 711 mm) plates. 12" w x 14" d (305 x 356 mm) is also available.
- "U" shaped burners have 40,000 (12 KW) BTU output. Aeration baffles between burners for quick recovery.
- Burners are located every 12" (305 mm) for 12" and 24" models and every 18" (457 mm) for 18" model. Each burner has one manual control.

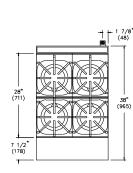
GRIDDLE TOPS - Highly polished griddle plate provide even heat across entire surface.

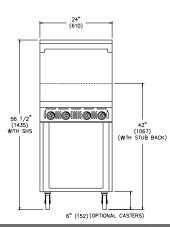
- "U" shaped burners have burners have 30,000 (9 KW) BTU output, located every 12" (305 mm) with one control per burner.
- Aeration baffles between burners for quick recovery.
- Manual or thermostatic (GT36) controls are available.
- 4" (102 mm) wide grease gutter and large grease can with 1 gallon (3.8 L) capacity.











		GAS OUTPUT		SHIP WEIGHT			
MODEL	WIDTH	BTU	(KW)	BURNERS	(KG)	LBS	
35,000 BTU (10 KW) OPEN BURNERS							
IHR-2-12-XB	12" (305 mm)	70,000	(20)	2	(95)	210	
IHR-2-18-XB	18" (457 mm)	70,000	(20)	2	(93)	204	
IHR-4-24-XB	24" (610 mm)	140,000	(41)	4	(156)	345	
30,000 BTU (10 KW) AND 40,000 BTU (12 KW) HOT TOPS							
IHR-1HT-12-XB	12" (305 mm)	30,000	(9)	1	(86)	190	
IHR-1HT-18-XB	18" (457 mm)	40,000	(12)	1	(115)	254	
IHR-2HT-24-XB	24" (610 mm)	60,000	(18)	2	(158)	350	
30,000 BTU (9 KW) GRIDDLE TOPS							
IHR-G12-XB	12" (305 mm)	30,000	(9)	1	(84)	185	
IHR-G18-XB	18" (457 mm)	30,000	(9)	1	(121)	266	
IHR-G24-XB	24" (610 mm)	60,000	(18)	2	(161)	355	
30,000 BTU (9 KW) GRIDDLE TOPS with THERMOSTAT							
IHR-GT12-XB	12" (305 mm)	30,000	(9)	1	(88)	195	
IHR-GT18-XB	18" (457 mm)	30,000	(9)	1	(121)	266	
IHR-GT24-XB	24" (610 mm)	60,000	(18)	2	(161)	355	

Measurements in () are metric equivalents.

NOTES

"XB" specifies (1) Cabinet Base

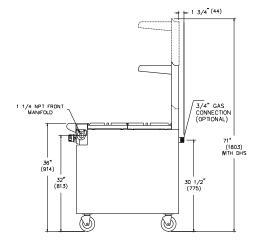
EXTERIOR

- Sleek European styling with wide radius ledge and optional high shelf
- Stainless steel front, sides, landing ledge and kick plate
- Enclosed front 1-1/4" (32 mm) manifold
- Large 7" (178 mm) stainless steel landing ledge
- Unique cast aluminum control knobs feature a heat protection grip
- Full width, removable crumb tray for easy cleaning
- 6" (152 mm) high 2-1/2" (64 mm) diameter heavy duty legs with adjustable feet
- One year parts and labor warranty

WIDTH	DIMENSIONS	CRATED DIMENSIONS
12" (305 mm)	12" w x 38" d x 36" h* (305 x 965 x 914 mm)	14-1/2" w x 41" d x 35" h (356 x 1041 x 889 mm)
18" (457 mm)	18" w x 38" d x 36" h* (457 x 965 x 914 mm)	20-1/2" w x 41" d x 35" h (521 x 1041 x 889 mm)
24" (610 mm)	24" w x 38" d x 36" h* (610 x 965 x 914 mm)	26-1/2" w x 41" d x 35" h (673 x 1041 x 889 mm)

* to cooktop





MANIFOLI	D PRESS	SURE	MANIFOLD	
NATURAL	GAS P	ROPANE GAS	SIZE	
5.0" W.C.	10	0.0" W.C.	1-1/4"	
Specify elevation, if over 2,000 ft.				

CLEARANCE REQUIREMENTS

For use only on non-combustible floors. Legs or casters are required for non-combustible floors; or 2" (51 mm) overhang is required when curb mounted. Provide 0" clearance from non-combustible surfaces and 8" (203 mm) from combustible surfaces.

OPTIONS AND ACCESSORIES

- Heavy duty stainless steel backguard
- Salamander or Cheesemelter Infra-red Broilers
- Reinforcement channels for mounting cheesemelter/salamander
- Stainless steel common front landing ledge 54", 72", 90", 108" (1372, 1829, 2286, 2743 mm)
- Stainless steel common backguard 54", 72", 90", 108" (1372, 1829, 2286, 2743 mm)
- Stainless steel 10" (245 mm) wok ring, fits over open burner top grate
- Stainless steel interior on open cabinet base
- Stainless steel door on open cabinet base
- Stainless steel center shelf in open cabinet base
- 3/4" rear gas connection for single unit connection
- 1-1/4" rear gas connection batteries up to 600,000 BTU (176 KW)
- Gas shut off valve, 3/4" or 1-1/4", N.P.T.
- Gas pressure regulator, 3/4" or 1-1/4", N.P.T.
- Quick disconnect and flexible gas hose, 3/4" 1-1/4", N.P.T.
- 6" (152 mm) casters



1128 Sherborn Street Corona, CA 92879 Ph: 951.281.1830 Fx: 951.281.1879 800.343.7790 www.imperialrange.com E-mail: imperialsales@imperialrange.com

© 2013 Imperial Commercial Cooking Equipment

Printed in the USA

Imperial reserves the right to change specifications at any time without prior notice and without any obligation for past or future equipment purchases. Visit www.imperialrange.com for specification updates.