

## **COMPETITOR SERIES®**

PROJECT:
LOCATION:
ITEM#:
QUANTITY:





## **FRYERS**

- · Robertshaw® brand electro-mechanical thermostat for adjusting temperatures within a range of 200°F to 400°F
- 34,000 BTU (natural gas) and 30,000 BTU (LP) per burner
- · Beautiful ergonomic design and easy to clean
- · All stainless steel tank & cabinetry
- Removable basket hanger for cleaning purposes
- Manual pilot ignition
- Auto reset high limit control for high temperatures
- · Cooling zone inside the fryer tank
- · Twin nickel chrome plated wire mesh baskets with blue plastic coated handles
- · Built in flue deflector
- · Full port drain within valve
- (4) adjustable stainless steel legs

- Comes in standard as natural gas or L.P
- · Accessory: optional casters upon request
- Migali Industries® Protection Plan: 1 Year Parts & Labor Warranty, 5 Years Oil Tank Warranty

MODEL	BURNERS	VOLUME	TOTAL BTU NATURAL GAS/LP	PER BTU NATURAL GAS/LP	IN TAKE TUBE PRESSURE (W.C.) NATURAL GAS / LP	NOZZLE NO. NATURAL GAS/LP	IGNITION	VALVE TYPE	THERMOSTAT TEMP LIMIT	TEMP LIMIT	EXTERIOR DIMENSIONS W X D X H	PACKAGING DIMENSIONS W X D X H	WEIGHT	PACKAGED WEIGHT
C-F40-NG /C-F40-LP	3	40 lbs.	102,000 / 90,000	34,000 / 30,000	4 /10	#36 / #52	Manual	Often open flame, flame protection	400° F	450° F	15.6 x 30.1 x 44.4	17.7 x 33.5 x 37.9	131 lbs.	160 lbs.
C-F50-NG/ C-F50-LP	4	50 lbs.	136,000 / 120,000	34,000 / 30,000	4 /10	#36 / #53	Manual	Often open flame, flame protection	400° F	450° F	15.6 x 30.1 x 44.4	17.7 x 33.5 x 37.9	144 lbs.	171 lbs.
C-F75-NG / C-F75-LP	5	75 lbs	170,000 / 150,000	34,000 / 30,000	4 /10	#36 / #54	Manual	Often open flame, flame protection	400° F	450° F	21.1 x 30.1 x 44.4	23.2 x 33.5 x 37.9	168 lbs.	200 lbs.

Gas Connection: 3/4" NPT on the irght

\*MIGALI RESERVES THE RIGHT TO CHANGE SPECIFICATIONS WITHOUT NOTICE

Clearance for combustible work area: 6" rear & 15" sides

Altitudes over 2,000 feet may need high altitude orifice adjustments to deliver BTU output listed







**TOLL FREE:** 800.852.5292 WEB: www.migali.com







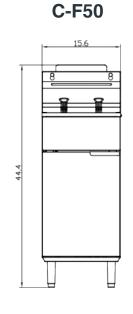


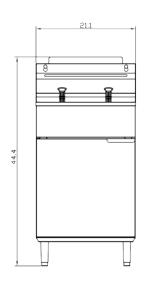





## **DIMENSIONAL DRAWINGS**

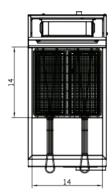
C-F40

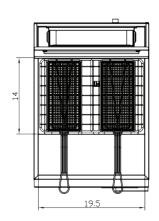


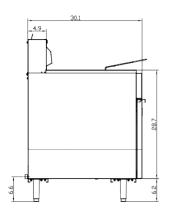


**C-F75** 









**SIDE VIEW** 

