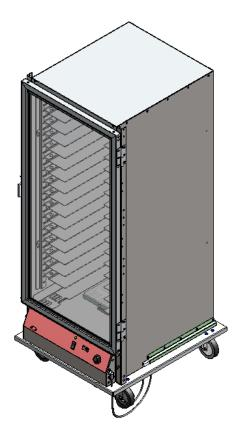


## Proofing and Holding Cabinet Non-Insulated

Innovative Foodservice Equipment Custom Designed For Performance, Service, and Value.

# Quality Proofing Cabinets for over **40** years



Model PHC70-32-A



#### NON-INSULATED FULL SIZE MODEL

#### PHC70-32-A

Standard Features:

- All aluminum construction
- Extruded pan supports accept a variety of pans and screens
- Removable heating module with separate controls for heat and humidity
- Maintains uniform temperature and humidity throughout cabinet
- "Cast-in" humidity system prevents element burnout from water spills and potential injury from accidental contact with exposed heating element
- Temperature adjustable from 60°F (15.6°C) to 180°F (82.2°C)
- Self-draining feature collects excess moisture into a standard bun pan (not included) below the base of the cabinet
- Completely removable interior components for quick and easy cleaning
- Heavy-duty plate-type casters with 5" hard neoprene wheels, front two with brakes
- 120V, 20A, 1PH service

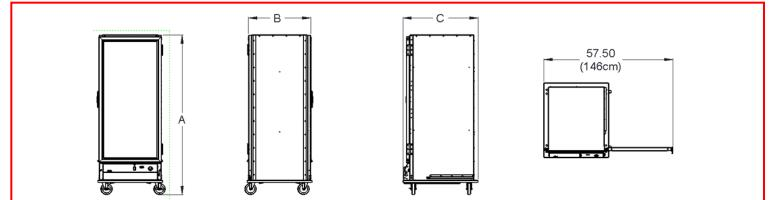




### **Proofing and Holding Cabinet Non-Insulated**

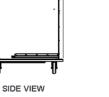
Item No.

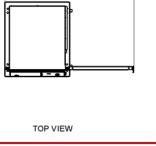
Approval: Date:



FRONT VIEW

REAR VIEW





BEVLES MODEL NO.	CAPACITY 18x26   12x20  *SPC'G			DIM A (H) IN   CM		DIM B (W) IN   CM		DIM C (D) IN   CM		INSIDE HGT IN   CM		SHIP WT. LBS  KGS		ACTUAL WT. LBS   KGS	
PHC70-32-A	16	32	3	71.50	182	29.00	74	33.50	85	57.00	145	265	120	215	98

\* Adjustable on 1.50" centers \*\* Also accommodates 19" x 19" and 23" x 23" screens

ELECTRICAL	VOLTAGE	WATTS	AMPS	ELECTRIC SERVICE	PHASE	HERTZ	CLEARANCES
STANDARD	120	2000	16.7	20A Dedicated Circuit	1	60	ZERO CLEARANCE CABINET
OPTIONAL	208-230	2000	9.7/8.7	15A Dedicated Circuit	1	50/60	ZERO CLEARANCE CABINET

#### CABINET:

- Body: .063 Formed aluminum
- · Door: Clear Lexan® with an extruded aluminum frame
- · Door Latch and Hinges: Positive action door latch with heavy-duty stainless steel hinges
- · Door Gasket: Closed cell foam
- · Base: .125 Formed aluminum
- · Rear (Air Duct) Panel: .063 Formed aluminum

#### **PAN SUPPORTS:**

· Pan Supports: Aluminum pan supports adjustable on 1.50" centers

#### **HEATING MODULE & CONTROLS:**

- · Bottom mounted heating unit with a one (1) piece modular drop-in design blower assembly, easily removable for maintenance and cleaning
- · Air heating element rated at 1600 watts
- · Humidity heating element rated at 400 watts
- 5 quart (4.7 liter) cast water reservoir
- Lexan<sup>®</sup> water reservoir cover
- · Easy to operate controls feature digital thermostat, variable humidity control and LED display
- · All controls are visible and operable from exterior of cabinet

#### **ELECTRICAL:**

- · 20 Amp Switch, and pilot light:
- Cord and Plug: 8' cord with 20A molded plug (NEMA 5-20P); 208/230 volt models provided with cord only

#### CASTERS:

· Heavy-duty plate type casters, with 5" hard neoprene wheels; all swivel, with wheel brakes on front two casters

#### **OPTIONS AND ACCESSORIES**

- · Door hinging
- · Solid doors
- Dutch doors (2)
- Corner bumpers of gray non-marking vinyl (set of 4)
- · Perimeter bumper of gray non-marking vinyl
- Additional extruded universal pan supports
- · 6" stainless steel legs with adjustable feet for stationary floor installation\*
- · 5" casters with hard neoprene or polyurethane wheels
- 18" x 26" chrome electroplated wire racks
- \* Note: Modifications involving casters or legs may affect the height of the equipment. Specifications subject to change without notice

#### **BEVLES COMPANY, INC.**