

180° Electric Waffle Makers

Models: KWM18-1BR35, -1BR46, -MBR43515,-1LG47

KWM18-1BU

KWM18-2LG47, -2BR46

KWM18-1RO7

Hatco®/Krampouz® KWM18 180° Waffle Makers produce excellent-quality waffles for commercial kitchens and display cooking locations. The adjustable temperature control enables operators to prepare waffles of consistent quality from a variety of different batters or doughs. Exclusive, removable top and bottom heating element packs provide exceptional heat distribution over the entire waffle plate surface. The Makers' Waffle Easy Clean System® provides quick removal and easy cleaning of the waffle plates.

Standard features

- KWM18 models are designed with 180° hinged waffle plates for cooking waffles from batter or dough
- Available with Liège or Brussels (rectangle or round) cast iron waffle plates
- Stainless steel frame, with a cast iron griddle, is designed for quality and durability
- Innovative Easy Clean System® allows for instant removal of the waffle plates, providing ease of maintenance and increased
- Adjustable Thermostatic Control(s) with a range from 120°F – 570°F (50°C – 300°C) allows for precise temperature control
- Also comes with a power indicator, a heating indicator, a removable drip tray and a 6' (1829 mm) cord and plug

Project			
Item#.			
Quantit	.,		





☐ Waffle Pick - Metal Forks with Plastic Handle











HATCO CORPORATION | P.O. Box 340500 Milwaukee, WI 53234-0500 U.S.A. | (414) 671-6350



Waffle Makers

Description

Models: KWM18-1BR35, -1BR46, MBR43515, -1LG47 KWM18-1BU KWM18-2LG47, -2BR46 KWM18-1RO7

KWM18-1 SERIES

Model

180° HINGE, SINGLE HEAD WAFFLE MAKERS

These models have 180° hinged waffle plates and are designed for cooking waffles from batter/dough.

SPECIFICATIONS 180° Hinge, Single Head Waffle Makers Item No.

	388 mm) —— 122 mm) ——	9.13" (232 mm)	17.32" (440 mm) — 23.18" (589 mm) — SIDE VIEW					
Dimensions (W x D x H)	Voltage	Watts	Amps	Plug	Ship Weight*			
16.61" x 23.18" x 9.13" (422 x 589 x 232 mm)	120	1440	12.0	NEMA 5-15P	46 lbs. (21 kg)			

KWM18-1BR35 KWM18.1BR35515 180°, single, 3" x 5" Brussel 16.61" x 23.18" x 9.13" (422 x 589 x 232 mm) 120 1440 12.0 NEMA 5-15P 46 lbs. (21 kg) KWM18-1BR46 KWM18.1BR46620 180°, single, 4" x 6" Brussel 16.61" x 23.18" x 9.13" (422 x 589 x 232 mm) 120 1440 12.0 NEMA 5-15P 49 lbs. (22 kg) KWM18-1LG47 KWM18.1LG47 515 KWM18.1LG47 515 180°, single, 4" x 7" Liege 16.61" x 23.18" x 9.13" (422 x 589 x 232 mm) 120 1440 12.0 NEMA 5-15P 49 lbs. (22 kg)									
KWM18-1BR46 KWM18.1BR46620 180°, single, 4" x 6" Brussel 16.61" x 23.18" x 9.13" (422 x 589 x 232 mm) 208-240° 1352-1800 (6.5-7.5) NEMA 6-20P 49 lbs. (22 kg) KWM18-1LG47 515 180°, single, 4" x 7" Liege 16.61" x 23.18" x 9.13" 120 1440 12.0 NEMA 5-15P 45 lbs. (20 kg)	KWM18-1BR35	KWM18.1BR35515	180°, single, 3" x 5" Brussel		120	1440	12.0	NEMA 5-15P	46 lbs. (21 kg)
KWM18.1BR46620 (422 x 369 x 232 min) 208-240 1392-1800 6.5-7.5 NEMA 6-20P KWM18.1LG47 515 180°, single, 4" x 7" Liege 16.61" x 23.18" x 9.13" 120 1440 12.0 NEMA 5-15P 45 lbs. (20 kg)	KWM18-1BR46	KWM18.1BR46515	180°, single, 4" x 6" Brussel		120	1440	12.0	NEMA 5-15P	40 lbo (22 kg)
KWM18-1LG47 180°, single, 4" x 7" Liege		KWM18.1BR46620			208-240 [©]	1352-1800	6.5-7.5	NEMA 6-20P	49 lbs. (22 kg)
NWM18-1LG47 10-17000 180°, single, 4° X /* Liege (422 v 590 v 222 mm) 180°, single, 4° X /* Liege (422 v 590 v 222 mm) 180°, single, 4° X /* Liege	KWM18-1LG47	KWM18.1LG47 515	4000 - 1-1-411 - 7111	16.61" x 23.18" x 9.13" (422 x 589 x 232 mm)	120	1440	12.0	NEMA 5-15P	45 lbs. (20 kg)
KWM18.1LG47620 (422 x 369 x 232 mm) 208-240® 1352-1800 6.5-7.5 NEMA 6-20P 45 lbs. (20 kg)		KWM18.1LG47620	180°, single, 4" x 7" Liege		208-240 [©]	1352-1800	6.5-7.5	NEMA 6-20P	45 lbs. (20 kg)

^{*} Shipping weight includes packaging.

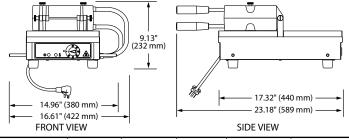
CORD LOCATION

Bottom center of unit.

KWM18-MBR43515 180° HINGE, SINGLE HEAD MINI **BRUSSELS WAFFLE MAKER**

These models have 180° hinged mini brussels plates and are designed for cooking waffles from batter.

SPECIFICATIONS 180° Hinge, Single Head Mini Brussels Waffle Maker



Model	Item No.	Description	Dimensions (W x D x H)	Voltage	Watts	Amps	Plug	Ship Weight*
KWM18-MBR43515	KWM18.MBR43515	180°, single, square	23.18" x 16.61" x 9.13" (589 x 422 x 232 mm)	120	1440	12.0	NEMA 5-15P	53 lbs. (24 kg)

^{*} Shipping weight includes packaging.

CORD LOCATION

Bottom left side of unit.

KWM18-1 SERIES 180° HINGE, SINGLE HEAD BUBBLE WAFFLE MAKER

This model has 180° hinged waffle plates and is designed for cooking waffles from batter/dough.

16.61" (422 mm) 23.57" (599 mm) 14.96" (380 mm) 17.32" (440 mm) 9.11" 232 mm) FRONT VIEW SIDE VIEW

SPECIFICATIONS

180° Hinge, Single Head Bubble Waffle Maker

Model	Item No.	Description	Dimensions (W x D x H)	Voltage	Watts	Amps	Plug	Ship Weight*
KWM18-1BU	KWM18.1BU515	180°, single, Bubble	16.61" x 23.57" x 9.11" (422 x 599 x 232 mm)	120	1440	12.0	NEMA 5-15P	53 lbs. (24 kg)

^{*} Shipping weight includes packaging.

CORD LOCATION

Bottom center of unit.

HATCO CORPORATION | P.O. Box 340500 Milwaukee, WI 53234-0500 U.S.A. | (414) 671-6350

October 2022

Form No. KWM18 Spec Sheet Page 2 of 3

[©] Unit is designed to operate on supply voltages between 208V and 240V.

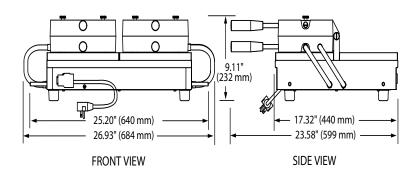


Waffle Makers

Models: KWM18-1BR35, -1BR46, MBR43515, -1LG47 KWM18-1BU KWM18-2LG47. -2BR46 KWM18-1RO7

KWM18-2 SERIES 180° HINGE, DUAL HEAD WAFFLE MAKERS

These models have 180° hinged waffle plates and is designed for cooking waffles from batter/dough.



SPECIFICATIONS 180° Hinge, Dual Head Waffle Makers

Model	Item No.	Description	Dimensions (W x D x H)	Voltage	Watts	Amps	Plug	Ship Weight*
KWM18-2LG47	KWM18.2LG47620	180°, double, 4" x 7" Liege	26.93" x 23.58" x 9.11" (684 x 599 x 232 mm)	208-240 [©]	2704-3600	13.0-15.0	NEMA 6-20P	72 lbs. (33 kg)
KWM18-2BR46	KWM18.2BR46620	180°, double, 4" x 6" Brussels	26.93" x 23.58" x 9.11" (684 x 599 x 232 mm)	208-240 [©]	2704-3600	13.0-15.0	NEMA 6-20P	72 lbs. (33 kg)

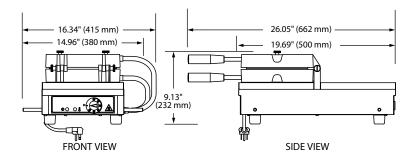
^{*} Shipping weight includes packaging.

CORD LOCATION

Bottom center of unit.

KWM18-1 ROUND SERIES 180° HINGE, SINGLE HEAD ROUND WAFFLE MAKER

This model has 180° hinged waffle plates and is designed for cooking waffles from batter/dough.



SPECIFICATIONS 180° Hinge, Single Head Round Waffle Maker

Model	Item No.	Description	Dimensions (W x D x H)	Voltage	Watts	Amps	Plug	Ship Weight*
KWM18-1R07	KWM18.1RO7515	180°, single, Round	16.34" x 26.05" x 9.13" (415 x 662 x 232 mm)	120	1440	12.0	NEMA 5-15P	57 lbs. (26 kg)

^{*} Shipping weight includes packaging.

CORD LOCATION

Facing controls, bottom left side of unit.

PLUG CONFIGURATIONS

NEMA 5-15P

NEMA 6-20P





PRODUCT SPECS Waffle Makers

The Waffle Makers shall be Model ... as distributed by the Hatco Corporation, Milwaukee, WI 53234 U.S.A.

The Waffle Maker shall be rated at ... watts, ... volts, and be ... inches (millimeters) in overall width.

It shall consist of stainless steel frame and cast iron waffle plates. Waffle Makers feature removable cast iron waffle plates for either Brussels (Belgian), Mini Brussels (Belgian) or Liège-style bubble waffles. The Waffle Makers' Easy Clean System provides guick removal and easy cleaning of the waffle plates. Also, an adjustable Temperature Control(s), a power indicator and a removable drip tray. All units are equipped with a factory attached 6' (1829 mm) power cord and plug.

Accessories shall include a waffle pick.

Warranty consists of 24/7 parts and service assistance (US and Canada only).

HATCO CORPORATION | P.O. Box 340500 Milwaukee, WI 53234-0500 U.S.A. | (414) 671-6350



www.hatcocorp.com support@hatcocorp.com Find a Hatco Rep

Image Library | Document Library | Patents | Chat

Form No. KWM18 Spec Sheet Page 3 of 3 October 2022

[©] Unit is designed to operate on supply voltages between 208V and 240V.